

# **Top Risks Identification**

**12<sup>th</sup> Central Bank Risk Managers' Conference** Mumbai | November 18<sup>th</sup>, 2016





#### Outline



**01**. How to deal with risks of different nature?

02. How to group diverse risk events?

**03**. How to add value?





- To serve as a tool for the global process of management, governance and control of the Bank's exposure to risk, mainly in the way the most relevant risks are identified, managed and controlled:
  - o 1<sup>st</sup> line of defense (Departments)
  - o 2<sup>nd</sup> line of defense (Risk management, control and *compliance*)
  - o 3<sup>rd</sup> line of defense (Audit)

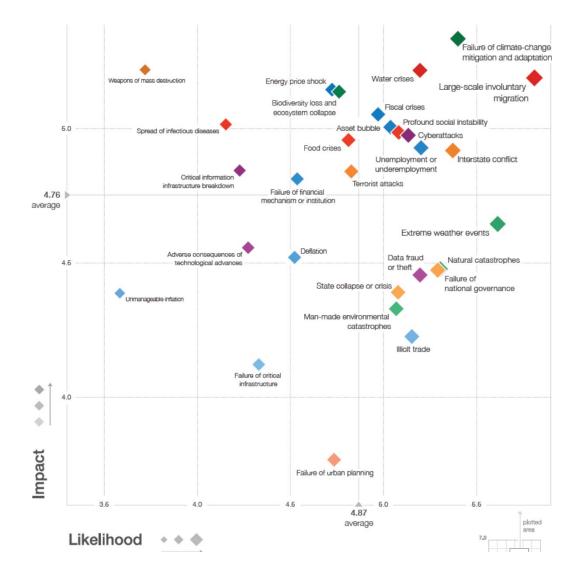
#### o To add value to top management:

- o Identify maximum lost events
- o Highlight need to reinforce controls
- o Serve as an anchor for performing more detailed analyses, based on ORM
- o Identify lines of business to focus on the strategic planning



## 01 | Background





### The Global Risks Report 2016 11th Edition

WØRLD ECONOMIC FORUM



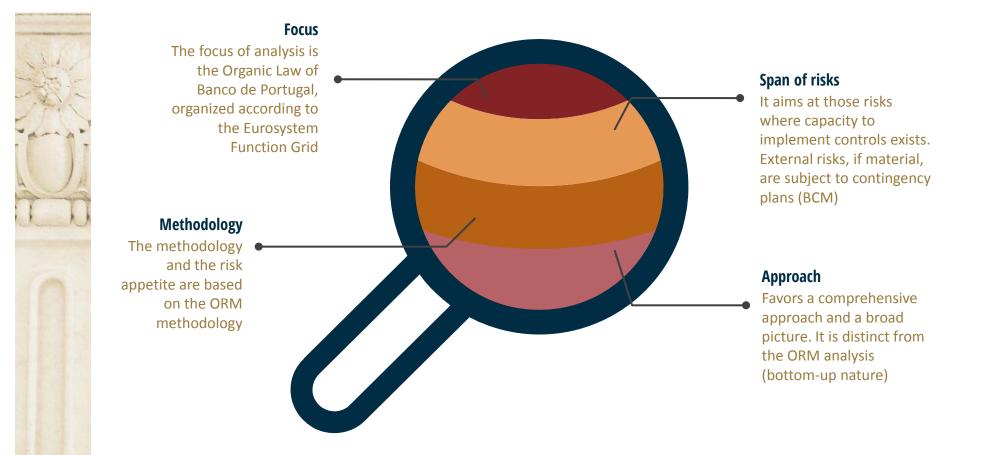
## 01 | Background







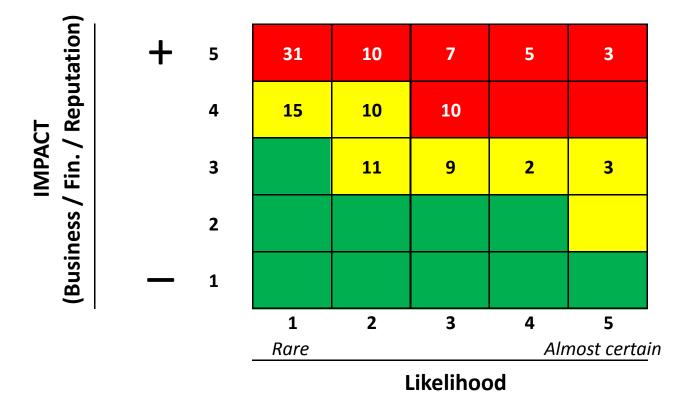
### **01** Methodological assumptions







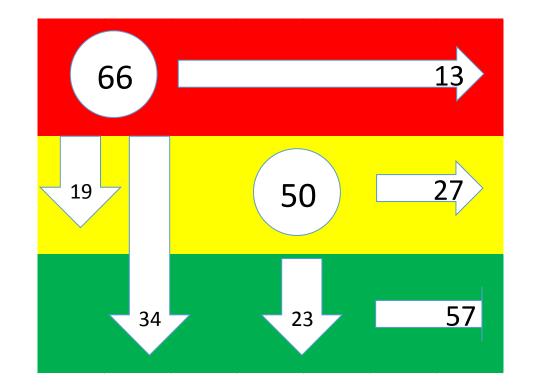
Initially, a "gross" notion of risk is considered, resulting in an assessment without considering the effect of controls, in order to identify the events that could have greater impact on financial, business and reputation. The final figure captures the effect of controls, providing a "net" notion of risk.





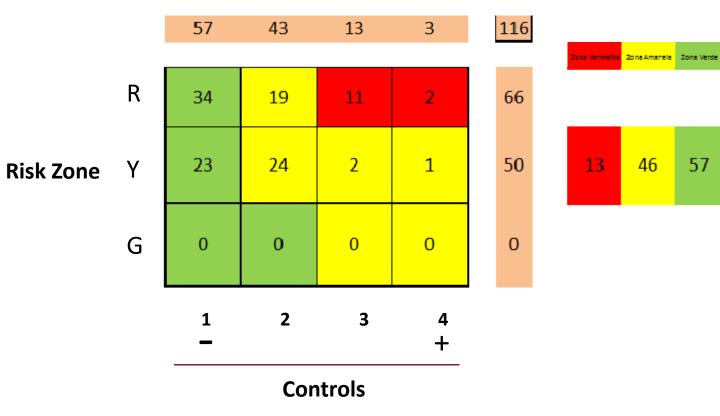
## **01** | Effect of controls ("net" risk)







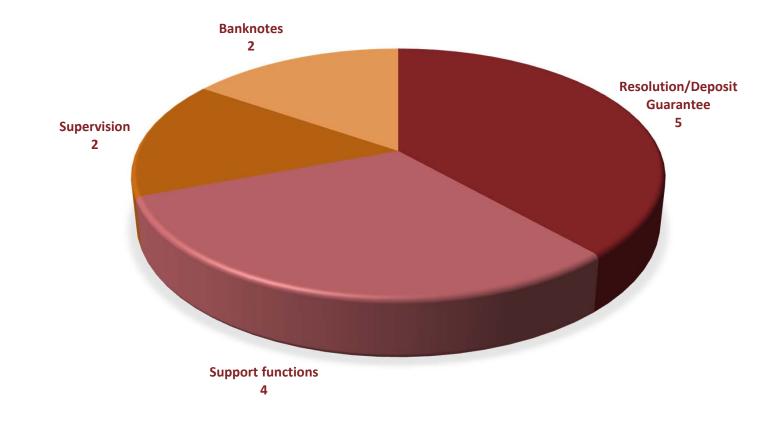






# 01 | Top risk events







#### Outline



**01**. How to deal with risks of different nature?

02. How to group diverse risk events?

**03**. How to add value?



# **02** | Grouping methodology



| Event    | Business | Reputation | Financial | Max  | Likelihood | Risk zone | Controls | Risk level |
|----------|----------|------------|-----------|------|------------|-----------|----------|------------|
| Event #1 | 5,0      | 3,0        | 5,0       | 5,0  | 1,0        | 3         | 1        | 1          |
| Event #2 | 4,0      | 5,0        | 4,0       | 5,0  | 2,0        | 3         | 2        | 2          |
| Event #3 | 3,0      | 5,0        | 5,0       | 5,0  | 3,0        | 3         | 3        | 3          |
| Event #4 | 1,0      | 3,0        | 1,0       | 3,0  | 4,0        | 2         | 4        | 2          |
| Event #5 | 5,0      | 5,0        | 5,0       | 5,0  | 1,0        | 3         | 4        | 3          |
|          |          |            |           |      |            |           |          |            |
| Aver     | age 3,60 | 4,20       | 4,00      | 4,20 | 2,20       | 2,80      | 2,80     | 2,20       |
| Aver     | age 3,60 | 4,20       | 4,00      | 4,20 | 2,20       | 2,80      | 2,80     | 2          |

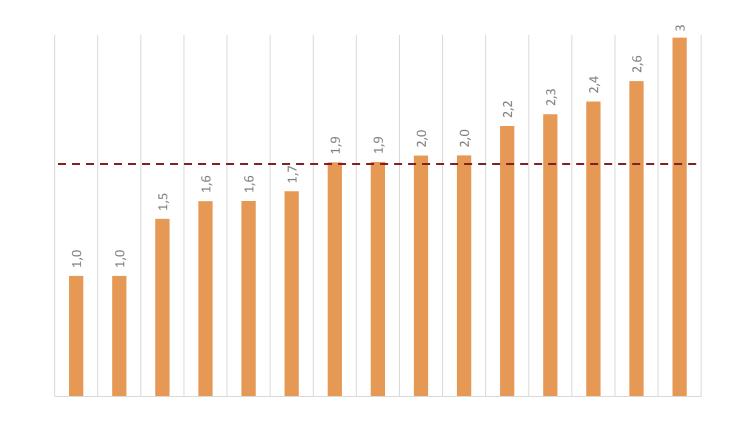
SD/AVER

0,38

RISK INDEX 2,58









#### Outline



**01**. How to deal with risks of different nature?

02. How to group diverse risk events?

**03**. How to add value?



## 03 Key links









- Differences persist among the inputs by a lack of standardization of responses, as well as differences in interpreting and evaluating maximum loss events. It is necessary to challenge the responses at a stage where the information will allow for a better perception of the relative positioning.
- o Although it is considered that the risk index captures the relative risk of the various business lines, additional dimensions could be added to discriminate the risk in a more granular way.
- It is necessary to consolidate the aggregation method of events, for example, describing the events in terms of importance / resources involved, to reinforce the feasibility of the figures.



# **Top Risks Identification**

**12<sup>th</sup> Central Bank Risk Managers' Conference** Mumbai | November 18<sup>th</sup>, 2016

