Report of the Working Group to Review of the Guidelines for Hedging of Commodity Price Risk by Residents in the Overseas Markets





भारतीय रिज़र्व बैंक RESERVE BANK OF INDIA

www.rbi.org.in

Nov 13, 2017

Dr. Viral V Acharya Deputy Governor Reserve Bank of India Mumbai

Dear Dr. Acharya,

We submit herewith the Report of the Working Group to Review the Guidelines for Hedging of Commodity Price Risk by Residents in the Overseas Markets.

Yours sincerely,

& who

Chandan Sinha Chairman

T Rabi Sankar

T. Azis ander

P K Bindlish

Venkat Nageshwar

Ajit Ranade

Ashish Parthasarathy

Ashwani Sondhi

Siddhartha Misra

वित्तीय बाज़ार विनियमन विभाग, केन्द्रीय कार्यालय, पहली मंज़िल, मुख्य भवन, शहीद भगतिसंह मार्ग, फोर्ट, मुम्बई - 400 001. भारत फोन : (91-22) 2260 3000 फैक्स : (91-22) 2270 2290 ई-मेल : cgmfmrd@rbi.org.in

Financial Markets Regulation Department, Central Office, 1st Floor, Main Building, Shahid Bhagat Singh Marg, Fort, Mumbai - 400 001. India

Tel: (91-22) 2260 3000 Fax: (91-22) 2270 2290 E-mail: cgmfmrd@rbi.org.in

हिंदी आसान है, इसका प्रयोग बढ़ाइए

चेतावनी: रिज़र्व बैंक द्वारा ई-मेल, डाक, एसएमएस या फोन कॉल के जरिये किसी की भी व्यक्तिगत जानकारी जैसे बैंक के खाते का ब्यौरा, पासवर्ड आदि नहीं मांगी जाती है। यह धन रखने या देने का प्रस्ताव भी नहीं करता है। ऐसे प्रस्तावों का किसी भी तरीके से जवाब मत दीजिए।

Caution: RBI never sends mails, SMSs or makes calls asking for personal information like bank account details, Passwords, etc. It never keeps or offers funds to anyone. Please do not respond in any manner to such offers.

Table of Contents

Chapter	Title	Page no.
no.		
1	Introduction, Terms of Reference and Acknowledgements	3
2	Commodity Hedging in Practice	10
3	Nature of Hedging	18
4	Proposed Commodity Hedging Framework	22
5	Role of Banks	29
6	Summary of recommendations	31
	Annex: An Overview of the Domestic Commodity Derivatives	34
	Exchanges	

Chapter 1

Introduction, Terms of Reference and Acknowledgements

- 1.1 Amongst the various tradable assets classes, commodity prices generally tend to be more volatile compared to say, currencies or equities. Commodity price risk is the risk of loss in an underlying exposure (real or financial) associated with the volatility of commodity prices. It affects different agents in the commodity value chain differently. Broadly, participants would fall into the following categories:
 - a. Producers These could be miners (for metals), other extractors (crude oil, natural gas) or farmers (agricultural produce) with a naturally long price risk position. They usually make significant capital investment upfront. Their hedging is thus guided by the need to generate adequate returns to service capital invested.
 - b. Processors Processors are typically exposed to the spread between input cost and output price and not to outright price movements, e.g., jewelers, oil refiners etc.
 - c. Consumers They constitute the majority of participants exposed to commodity risk. Firms/companies using commodities as inputs would fall under this category. Consumers' hedging requirement is dependent on their ability to pass on price changes of inputs to their customers and whether or not they have long-term pricing contracts with producers/customers.
 - d. Traders Commodity traders' exposure to price risk depends on whether they act as agents or principals. Even when they act as principals, they may act as canalizing agencies that pass through price risk or they may internalize a degree of price risk.
 - e. Investors They could be financial investors seeking exposure to commodity prices purely as an investment asset, or they may be investors that use commodities (precious metals like gold, silver) as a type of savings. The latter type, usually retail, is common in economies characterized by high inflation or the absence of financial savings instruments with desired real returns.
- 1.2 Commodities whose price risk is sought to be managed can be broadly divided into four categories (i) Base metals (aluminum, copper, zinc, lead etc) typically used as inputs in various industries; (ii) precious metals (gold, silver, platinum etc) that are largely used as store of value but also as industrial inputs; (iii) energy products primarily used as fuel to

- run industries (crude oil, natural gas, coal etc), particularly shipping and transport industries, and also as industrial inputs; and, (iv) agricultural output, including cash crops, that are used as input in food and agro industries.
- 1.3 Hedging of commodity risk is difficult and complicated. It is difficult primarily due to the inherent basis risk in all commodities that arises from the differences in grade between the physical underlying and the hedging derivative. Many commodity markets, particularly agricultural products, are typical to their geographical setting, further adding to product differentiation. The market structure of every commodity market is unique, based on its historical evolution and its relative significance in the production process.
- 1.4 Hedging activity in a commodity is also a function of the availability of liquid pricing benchmarks and the internationalization of the benchmark. Generally, the more internationalized the pricing benchmark (e.g., Brent for crude oil or LBMA London Gold price), the easier it is to hedge and therefore the more is the hedging activity. Since liquid benchmarks enable hedging even for large sizes, typically there are not more than a few benchmarks in a commodity. Crude oil, for example, is dominated by Brent in Europe and WTI in US. Most base metal benchmarks are those on London Metal Exchange.
- 1.5 With commodity benchmarks trading in very few trading centers, and with greater globalization leading to more price equalization across the globe users are subject to global commodity price fluctuations. This generates the need for access to international markets for effective hedging, even for producers who largely source and sell domestically. India, too, felt the need to give domestic producers, processors and consumers access to international markets for their commodity hedging needs in the late 1990s. A brief account of the developments is given below.
- 1.6 The basic regulatory framework was laid down based on the Report in 1997 of a committee headed by Shri R V Gupta, then Deputy Governor. India at that time lacked a well-developed domestic commodity derivatives market. Indian entities, with genuine underlying commodity price risk exposures, therefore, needed access to off-shore markets. Accordingly, the regulatory framework governing hedging by residents in the overseas markets had been formulated in terms of the provisions of the Foreign Exchange Management Act (FEMA), 1999 (Act 42 of 1999) since hedge transactions required remittance of foreign exchange for the purposes of initial margin, variation margin, mark-to-market settlement etc. Under the framework, Authorized Dealer (AD) banks were envisioned as facilitators, not trade counterparts, for resident hedgers.

1.7 As per the Gupta Committee report, successful commodity hedging requires that two pre-conditions must be satisfied - (a) the hedge transaction should address a genuine/authentic underlying risk, and (b) the hedge transaction should be correctly executed and monitored. In the event either or both these conditions are not met, hedging will acquire a speculative hue and in the process may increase the firm's exposure to risk. The Committee was of the view that there is clear justification on balance for regulatory focus to remain firmly fixed on helping Indian corporates with authentic price exposures to achieve risk-reduction, and not speculation. Regarding hedging instruments, the Committee felt that where effective hedging may not be possible with the help of exchange traded instruments, Over-the-Counter (OTC) products could be availed of. However, the relative OTC markets must necessarily have some depth, liquidity, transparency and equitable access.

Evolution of the regulatory framework: 2003 till date

- 1.8 Following the Gupta Committee recommendations, RBI initially followed a cautious approach through special dispensations for hedging to acclimatize all stakeholders but gradually eased overseas access for commodity hedging. The facilities as they have evolved over the years is given below in a chronological order.
 - a. *July 1, 2003* Residents in India, engaged in import and export trade were permitted to hedge the price risk of all commodities in the international commodity exchange/ markets on a specific approval from RBI.
 - b. May 31, 2007 Hedging for domestic transactions of select metals and aviation turbine fuel: AD banks with specific authorization from Reserve Bank were permitted to allow:
 - Domestic producers/ users to hedge their price risk on aluminum, copper, lead, nickel, and zinc in international exchanges up to the average of previous three financial years' actual purchases/ sales or the previous years' actual purchases/ sales turnover, whichever is higher.
 - Actual users of Aviation Turbine Fuel (ATF) to hedge their economic exposures in the international commodity exchanges based on their domestic purchases.
 - c. *November 6, 2007* Hedging for Domestic Oil Refining and Marketing Companies:

 Domestic oil marketing and refining companies were permitted to hedge their

commodity price risk to the extent of 50 per cent of their inventory based on the volumes in the quarter preceding the previous quarter.

d. June 3, 2008

- Hedging of domestic purchases of crude oil and sales of petro-products and anticipated imports of crude oil: Domestic crude oil refining companies were permitted to hedge their commodity price risk
 - a. On domestic purchases of crude oil and sale of petroleum products on the basis of underlying contracts linked to international prices on overseas exchanges/ markets.
 - b. On crude oil imports in overseas exchanges/ markets up to 50% of the average of previous three financial years' actual purchases/ sales or 50% of the previous years' actual purchases/ sales turnover, whichever is higher.
- Remittance related to Commodity Derivative Contracts Issuance of Bank
 Guarantee (BG)/ Standby Letter of Credit (SBLC)
 - a. Banks were permitted to issue guarantees/ standby letters of credit to cover the specific payment obligations arising out of commodity derivative transactions entered into by customers with overseas counterparties.
- e. *January 17, 2012* Liberalization in Commodity Hedging guidelines: Banks were delegated the power to grant permissions to:
 - i. Hedge the price risk in respect of any commodity in the international commodity exchanges/ markets as specified under the delegated route.
 - ii. Hedge the price risk, by unlisted companies, on import/ export of any commodity in the international exchanges/ markets.

In a nutshell, the current hedging arrangement is as follows –

- a. Price risk on any commodity that is being exported/imported can be hedged in overseas commodity derivative market without any restriction.
- b. Price risk arising from domestic sale/purchase can be hedged in overseas commodities derivatives market only for specified commodities, viz., Aluminum, Copper, Lead, Nickel, Zinc, Air Turbine Fuel and Crude Oil.
- 1.9 Over the years, commodity hedging interest of Indian corporates has been growing, not just for the commodities specified but for various other commodities under the approval

route. Apart from the hedging done by corporates under the delegated route, the hedging under the approval route itself has been rather high (Table 1¹). Most of the requests for approval pertain to commodities that have not been delegated for hedging to AD Banks. Clearly, there is a need for opening up the commodity hedging for a wider range of commodities. Besides, too much reliance on case-by-case approvals does not augur too well for efficient and timely hedging, which highlights the need for a more liberalized regulatory dispensation.

	2007-08	2008-09	2009-10	2010-11	2011-12	2012-13	2013-14	2014-15	2015-16	Total
Copper (1000 MT)	0%	0%	2003-10	2010-11	2011-12	2012-13	2013-14	2014-13	2013-10	0%
Aluminium (1000 MT)	0%	0%			0%	0%	0%			0%
· · · · · · · · · · · · · · · · · · ·	• • • •	0%			0%		0%			
Lead (1000 MT)	0%	000/		500/	===/	2%	440/	201		0%
Zinc (1000 MT)	100%	88%	78%			43%	11%	3%	2%	
Tin (MT)				100%						8%
Iron Ore (MT)						100%				100%
Nickel (MT)										0%
Gold (1000 Tr oz)	100%	100%	100%	100%	100%	100%	100%	100%	100%	100%
Silver (mn Tr Oz)	100%	100%	100%	100%	100%	100%	100%	100%	100%	100%
Platinum (1000 TrOz)			100%			100%	100%	100%	100%	100%
Palladium (1000 TrOz)						100%	100%	100%	100%	100%
Rhodium (1000 TrOz)							100%	100%	100%	100%
Coal (MT)						100%	100%	100%	100%	100%
Crude Oil (mn barrels)	100%	100%	100%	100%	100%	99%	99%	95%	100%	99%
ATF (MT)							100%	100%	100%	100%
HSFO (000 mt)	100%	100%	100%	100%	100%	100%	100%	100%	100%	100%
Bunker Fuel (000 MT)	100%	100%	100%	100%	100%	100%	100%	100%	100%	100%
, ,										
Sugar				100%	100%	100%				91%
Cotton						100%	100%	26%	15%	62%
Rubber								100%	100%	100%
Edible Oil									20071	
Coffee			100%	100%				100%	100%	100%

1.10 Reserve Bank of India constituted this working group on Sep 14, 2016 to review the guidelines for hedging of commodity price risk by residents in the overseas markets during the development phase of our domestic commodity derivative market. The group had members drawn from RBI, Securities and Exchange Board of India (SEBI), commercial banks and corporates.

Composition of the Working Group:

- Shri Chandan Sinha, Ex-Executive Director, RBI (Chairman)
- Shri T. Rabi Sankar, Chief General Manager, RBI

-

¹ Based on data collected from large user banks.

- Shri P. K. Bindlish, Chief General Manager, SEBI
- Shri Venkat Nageshwar, Deputy Managing Director, State Bank of India
- Shri Ajit Ranade, Chief Economist, Aditya Birla Group
- Shri Ashish Parthasarathy, Treasurer, HDFC Bank
- Shri A Sondhi, Director (Marketing), MMTC
- Shri Siddhartha Misra, Deputy General Manager, RBI (Convener)

Terms of reference for the working group:

- Assess the risks faced by resident entities and their hedging requirements,
- Identify gaps in the existing regulatory framework in relation to the hedging requirements viz. coverage of commodities, participants and products,
- Suggest the broad principles for guiding the regulatory regime for overseas hedging of commodity risks,
- Recommend a modified framework for residents hedging commodity risk overseas,
- Any other related matter.
- 1.11 The Working Group held three meetings between October 14, 2016 and February 27, 2017. During its deliberations, the Group had the benefit of interacting with external experts from the corporate sector, commercial banks and advisory firms. The Group would like to acknowledge the valuable contributions of Shri Anil Mathews and Shri Vikram Sondhi of Hindalco, Shri Johnson Lewis and Shri Manish Goyal of Bank of Nova Scotia. The Group would like to particularly acknowledge the contribution of Shri Muzammil Patel of Deloitte Touche Tohmatsu India LLP for sharing his considerable expertise. The Group would also like to acknowledge the valuable support and assistance extended by the officers of the Financial Markets Regulation Department viz., Shri Nitin Daukia, Shri Deepak Kundu and Smt. Zenobia Kargutkar.
- 1.12 The structure of this report is as follows. Chapter 2 reviews the commodity price risk hedging activity in all its dimensions. Chapter 3 lays down a model regulatory framework for identification of commodity price risks arising from variable input and output prices taking in to account the Indian commodity profile and state of development and sophistication of domestic markets and participants, respectively. Chapter 4 describes various regulatory issues in the context of commodity price risk management that were examined by the Working Group and makes related recommendations. These include

hedging of risks arising out of domestic trade in commodities versus cross-border trade, approach for identifying commodities for hedging price risk, listing as an eligibility criteria for access to hedging markets overseas, inventory hedging, use OTC versus exchange traded products, currency risk arising out of hedging commodity price risk and role of domestic stock exchanges in offering commodity derivatives. Chapter 5 examines the potential role of commercial banks in both encouraging their constituents to hedge their commodity price risk and ultimately to act as market-makers. Chapter 6 summarizes the recommendations of the Working Group. The annexure to the report provides an overview of select domestic commodity exchanges and their products.

Chapter 2 Commodity Hedging in Practice

- 2.1 As briefly explained in Chapter 1, the Gupta Committee stressed the need for existence of genuine underlying risk to preempt speculative use of overseas derivative markets. It recognized the need for access to both exchange markets and OTC markets but required that OTC markets must necessarily have some depth, liquidity, transparency and equitable access. Based on the sample data collected from Authorized Dealer banks active in facilitating commodity derivative transactions of residents in the overseas markets, the following broad picture emerges.
- 2.2 Most hedging activity is in base metals but a reasonably wide variety of products are hedged offshore by Indian corporates. (Table 2.1).

Table 2.1: Commodities hedged by residents overseas					
Precious Metals	Metals	Energy	Agro		
Gold	Aluminum	Crude	Cotton		
Silver	Copper	ATF	Palm Oil		
Platinum	Lead	Bunker Fuel	Sugar		
Palladium	Zinc	Coal	Cocoa		
Rhodium	Tin	HSFO	Edible Oil		
	Iron	Propane			

2.3 Table 2.2 provides a snapshot of hedging activities in these commodities². For energy and precious metals, hedging is entirely in OTC segment. Iron ore (100%) and lead (75%) are the two metals with large OTC hedging. For all other metals as well as agricultural products, hedging is done on established exchanges. Within exchanges, apart from LIFFE (coffee), NYMEX and ICE (Cotton) and SGX (rubber), all hedging is in the London Metal Exchange (LME).

_

² The table is based on data collected from large user banks and is only indicative.

Table 2.2 - (Table 2.2 - Commodity Hedging in India - A snapshot	edging in India	a - A snapsho										
			Domestic	Domestic	-								2
	Imports	Exports	Purchase	Sale	Freight	Approved	Delegated	Exchanges	Exchanges	Exchanges	Exchanges	nanges	OIC
								LIFFE	LME	NYMEX	ICE	SGX	
Coffee	100%					100%	0%	100%					
Cotton		100%				23%	77%		41%	23%	36%		
Rubber		100%					100%					100%	
Sugar	19%	81%				91%	9%		100%				
Copper	5%	3%	53%	39%		0%	100%		99%				1%
Aluminium	32%	25%	22%	21%			100%		99%				1%
Lead	48%		52%			0.30%	99.70%		25%				75%
Tin	76%	24%				4%	96%		100%				
Nickel	100%						100%		100%				
Iron Ore	100%					100%							100%
Zinc	63%	24%	12%	0.30%		29%	71%		99%				1%
Coal	100%					100%							100%
Crude	98%		2%			98%	2%						100%
HSFO	99%	0.50%	0.30%		0.40%	100%							100%
ATF	100%					100%							100%
Bunker Fuel	100%					100%							100%
Gold	100%	0	0	0		100%							100%
Silver	9%	23%	32%	36%		100%							100%
Platinum	15%	14%	71%			100%							100%
Palladium	24%	10%	33%	33%		100%							100%
Rhodium	45%	2%	24%	29%		100%							100%

- 2.4 Hedging is almost entirely under the approval route in energy and precious metal products. Base metal hedging is largely under the delegated route while for agricultural products, hedging is mainly under the approval route for coffee and sugar while it is under the delegated route for cotton and rubber.
- 2.5 Most hedging interest is for exposure of commodity risk in international trade of importers/exporters. Virtually all hedging is by importers/exporters for agricultural goods and energy products. Significant hedging interest by domestic users (producers and consumers) is visible in both precious metals as well as base metals. A more detailed presentation of category-wise hedging behavior is presented below.

Precious metals

2.6 As can be seen in Chart 2.1 below, Gold and silver constituted the majority by volume of the precious metals hedged. All such hedges were booked on the OTC market and under the approval route. Hedging volumes in all precious metals has seen a significant pickup since 2013-14.

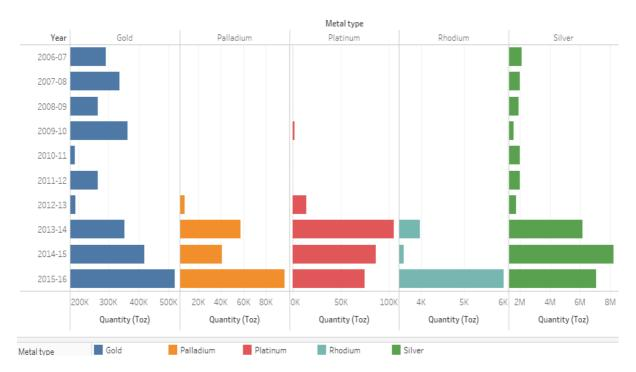


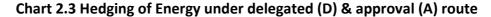
Chart 2.1 Hedging of precious metals

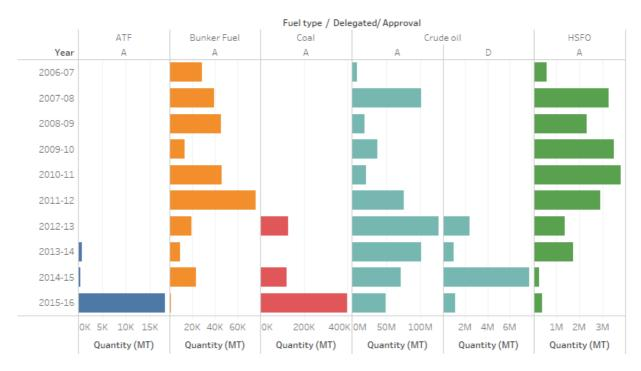
Energy

2.7 Amongst energy products, crude oil emerges as the commodity against which the maximum hedges have been booked followed by High Sulphur Fuel Oil (HSFO) (Chart 2.2). A majority of such hedges have been booked under the approval route (Chart 2.3) and all hedges have been booked through the OTC route.

Fuel type Year ATF Bunker Fuel Crude oil **HSFO** 2006-07 2007-08 2008-09 2009-10 2010-11 2011-12 2012-13 2013-14 2014-15 2015-16 10K 15K 40K OK 100K 200K 300K 400K OM 100M 2M 3M 4M 60K Quantity (MT) Quantity (MT) Quantity (MT) Quantity (MT) Quantity (MT) HSFO ATF Bunker Fuel Coal Crude oil Fuel type

Chart 2.2 Hedging of Energy





Metals

2.8 Aluminum, followed by Copper and Tin were the most hedged commodities in the metals basket (Chart 2.4). Most of the hedging was under the delegated route (Chart 2.5). Hedging activity was predominantly on exchanges except for lead (Chart 2.6)

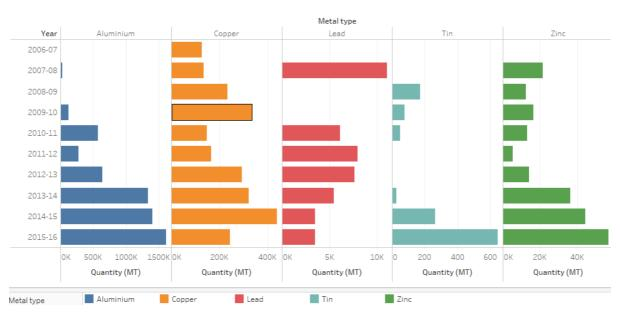
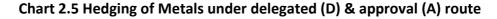


Chart 2.4 Hedging of Metals



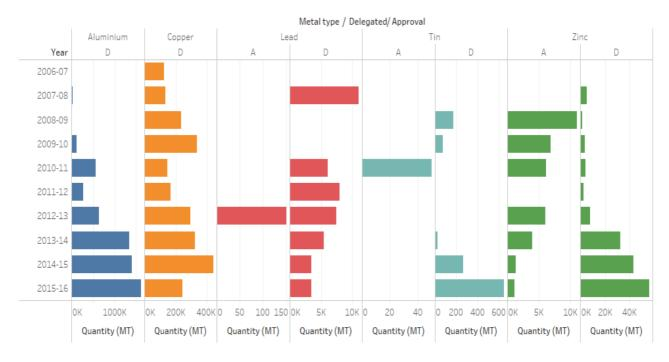
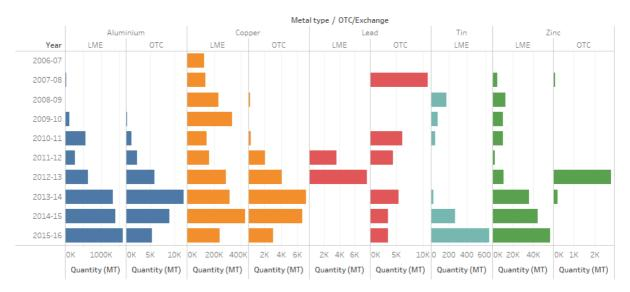


Chart 2.6 Hedging of Metals through exchanges and OTC



Agro commodities

2.9 Sugar dominated the list of agro-commodities hedged till 2012-13. For the last 2 years coffee, rubber and sugar have been the more actively hedged commodities (Chart 2.7). Cotton and rubber are largely hedged under the delegated route while coffee and sugar are hedged under the approval route (Chart 2.8). Agriculture commodity hedges are spread across exchanges – LIFFE for coffee, SGX for rubber, ICE/LME/NYMEX for cotton etc. (Chart 2.9)

Chart 2.7 Hedging of Agro commodities

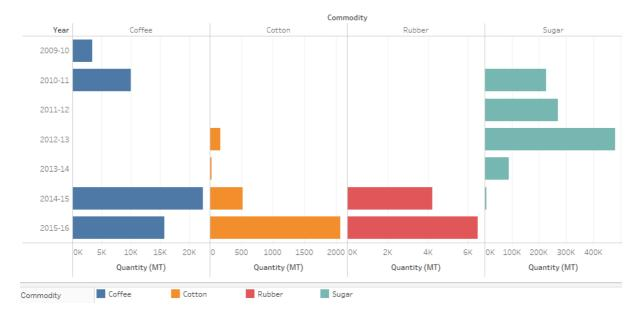


Chart 2.8 Hedging of Agro commodities under delegated (D) & approval (A) route

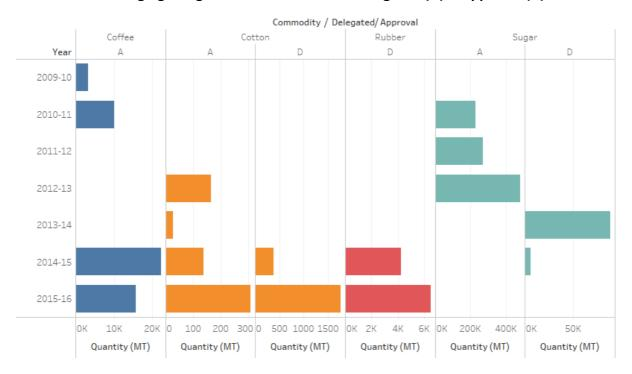
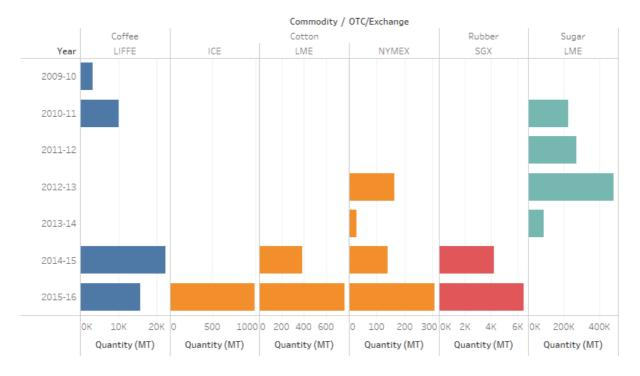


Chart 2.9 Hedging of Agro commodities on various exchanges



Domestic Commodity Exchanges: Role of Securities and Exchange Board of India (SEBI)

Exchanges Board of India (SEBI) to foster the development of the domestic commodity exchanges. Today, residents can hedge the price risk on a wide range of commodities in domestic commodity exchanges. A brief overview of the domestic commodity exchanges is given in **Annex**. In 2015-16, the Indian commodity derivatives market witnessed a significant transition when the erstwhile commodities market regulator, Forward Markets Commission (FMC) was merged with SEBI with effect from September 28, 2015 with an aim, "to strengthen regulation of commodity forward markets and reduce wild speculationi". The Central Government repealed the Forward Contracts (Regulation) Act, 1952 (FCRA) with effect from September 29, 2015 paving the way for the merger of the FMC with SEBI.

Chapter 3

Nature of Hedging

Commodity price risk management: A holistic examination

- 3.1 To enable a holistic examination of the problem of commodity price risk management, it is imperative to study the specific nature of commodity price risk. The first issue is the nature of the hedging entity, specifically, what is its position in the value chain:
 - a. Producers (i.e., those involved in exploration, production and farming) are faced with the risk of fall in absolute prices, either because it affects the return on their investment or because it affects their inventory value.
 - b. For commodity processors and refiners, the nature of commodity risk assumes multiple forms viz., margin risk, timing risk, inventory risk and fixed price risk.
 - i. Refiners or processers seek to earn a margin i.e. the difference in price of output produced and input used for production. While they are not impacted by absolute fall or rise in prices, the fall in the output price relative to the input price leads to a lower earning.
 - ii. In many cases, margin erosion may occur due to difference in timing of pricing of input and output. Accordingly, even where margin risk is locked in through hedging, timing differences between pricing of input and output can impact earnings.
 - iii. Refiners or processors carry priced-in inventory (inventory for which price is fixed) as part of their regular supply chain. This inventory can be of the input or output. Fall in absolute prices of either input or output can impact the reported earnings. While it may be assumed that a certain level of inventory will always be carried to facilitate regular operations, fall in inventory prices between reporting dates is required to be reported in financials of an organization.
 - iv. Refiners or processors may offer fixed price contracts to their customers i.e. consumers in the value chain. As a result of this, refiners are exposed to price risk on account of increase in the price of the commodity.
 - c. Another key player in the value chain i.e. marketing companies who offer fixed price contracts to their customers are exposed to price risk on account of increase in the price of the commodity.

- d. Finally, the end customers are exposed to the risk of rise in absolute prices. There is generally little correlation between the price of commodities used by consumer industries and the price of the final product they sell. At times, they may be unable to pass on price increases to the end customer. Accordingly, increase in absolute prices directly impact margins of consumer industries.
- 3.2 There is also the problem of **basis risk** in commodity price risk management. Basis arises on account of benchmark differential risk, where the benchmark used for settlement of the paper transaction and the benchmark on which the physical transaction is priced are different. Whereas the benchmarks may be closely linked and highly correlated, there is always the possibility of the benchmarks not being identical on settlement of the paper transaction. This is referred to as benchmark differential risk and can make the hedge ineffective. Benchmark differential risk arises mainly due to variations in grades of the commodity.
- 3.3 Thus, commodity price risk management is a multi-dimensional problem. Keeping this in view and balancing it with the state of the development of the domestic commodity exchanges, the Group recognised the need for a principle based regulatory framework to meet most, if not all, of the commodity price risk management needs of Indian commodity users including the less sopshiticated ones. Such a framework is set out below.
- 3.4 The basic principle involved in hedging the commodity price risk is that the hedging activity should be undertaken to offset the impact on the profit margin of an entity on account of fluctuation in the commodity prices. In general, a risk framework can be outlined based on the exposure of a company to variability of commodity prices either in raw materials used by the company or in the final product. Based on the variability in prices faced by the company, the commodity price risk of the company can be categorized under four categories. The categorization is illustrated in the following figure and each of the categories are discussed in the following paragraphs.

Commo	-	Inpu	t Prices
		Fixed	Floating
Output Prices	Fixed	No Risk	Risk of input prices going higher
Outpu	Floating	Risk of output prices going lower	Risk on inventory

Figure 3.1 Categorisation of Commodity Price Risk

- a. Input price is fixed and output price is fixed A company in the top left quadrant of figure 3.1 will have fixed input prices and fixed output prices of the commodities consumed or produced by company. The fixing in the prices may be done contractually with customers and suppliers of the company. In such cases the company is not exposed to any commodity price risk and consequently does not have to absorb any loss on account of price fluctuation of the commodity. In this case no hedging is required.
- b. Input price is variable and output price is fixed A company in the top right quadrant of figure 3.1 will be exposed to variability in the price of input commodity, whereas the price of finished product is fixed contractually or is inelastic in the near term. In this case the company will have to absorb the financial impact due the variability in the price of the input commodity. Therefore, the appropriate hedging requirement for such a company would be to convert the variable input prices into fixed input prices using financial derivatives. An example of a company in this quadrant could be a company bidding for or servicing a fixed price contract.
- c. Input price is fixed and output price is variable A company in the bottom left quadrant of figure 3.1 will be exposed to variability in the price of output commodity, whereas the price of input commodity is fixed contractually or is inelastic in the near term. In this case the company will have to absorb the financial impact due the variability in the price of the output commodity.

Therefore, the appropriate hedging requirement for such a company would be to convert the variable output prices into fixed output prices using financial derivatives. An example of a company is this quadrant could be a mining company which has purchased the rights to the mine at a fixed price.

- d. Input price is variable and output price is variable A company in the bottom right quadrant of figure 3.1 will be exposed to variability in the price of output commodity as well the input commodity. In such cases the entity does not have to absorb losses on account of price fluctuation, unless it has no control (or limited control) on output pricing because it is linked to an external benchmark. In the latter case, the entity would need to hedge price movement during the working capital cycle, i.e., it would need to hedge its inventory. An example of this case could be a crude refining company or a gold jewellery company.
- 3.5 The risk profile of a company is defined by its position in the input-output prices matrix (Figure 3.1). The following inferences can be drawn:
 - a. A company having fixed prices of input commodity and output commodity will not be facing any risk and therefore there is no requirement for hedging in this case.
 - b. A company having fixed prices of input commodity and variable prices of output commodity or vice versa will be exposed to commodity price risk. The appropriate hedging requirement in this case would be *price fix hedges*. Price fix hedges fix the price of a commodity over a period of time in future.
 - c. A company having variable prices of input commodity and variable prices of output commodity will be exposed to commodity price risk only on the inventory held by the company. The appropriate hedging requirement in this case would be *offset hedging* to offset the financial impact of inventory valuation on the valuation date.

Chapter 4 Proposed Commodity Hedging Framework

4.1 Based on the commodity risk hedging behavior of Indian businesses examined in Chapter 2, and in the light of the hedging framework set out in Chapter 3, this chapter highlights the major features of a comprehensive hedging framework for commodity price risk with appropriate recommendations.

Risk of domestic business entities vis-à-vis risk of exporters/importers

4.2 The current guidelines differentiate facilities based on the geographic location of procurement of the commodity, i.e. domestic sale/purchase or export/import. Exporters/importers can hedge the price risk of any commodity they export or import, respectively. Domestic entities, on the other hand, can only hedge price risk of a limited set of commodities. From a pure risk perspective, such distinction may not be justifiable. Besides, this has led to a relative lack of hedging activity from entities sourcing/selling in domestic markets. Nearly three quarters of all hedging is done by exporters/importers, who account for 100% hedging in energy and agricultural commodities (Table 4.1). Activity of domestic businesses is limited to the metals segment – both base metals and precious metals. To encourage hedging by all businesses facing commodity price risk, such distinction needs to be removed. The downside risk of such removal would be an increase in exchange rate risk of domestic businesses as entities who do not currently hedge commodity risk overseas start hedging in international markets. This aspect if discussed in para 4.10. It may hence be preferable to do away with such differentiated access based on whether an entity is engaged in domestic or international trade and move to a risk based framework, as outlined in the previous chapter. From a risk management perspective, domestic buyers/sellers exposed to commodity risk should be treated on the same footing as exporters/importers. The Group, therefore, is in favour of a uniform approach in extending facilities to hedge commodity price risk in overseas markets that is agnostic to the place of procurement of the commodity, by doing away with the differences in treatment of importer/exporter on the one hand, and domestic buyers/sellers on the other.

Table 4	.1 - Categorization	of Commodity Price	e Hedgers
	By exporters/ importers	By local buyers/sellers	Total
Coffee	100%	0%	100%
Cotton	100%	0%	100%
Rubber	100%	0%	100%
Sugar	8%	92%	100%
Copper	57%	43%	100%
Aluminium	48%	52%	100%
Lead	100%	0%	100%
Tin	100%	0%	100%
Nickel	100%	0%	100%
Iron Ore	88%	12%	100%
Zinc	100%	0%	100%
Coal	98%	2%	100%
Crude	100%	0%	100%
HSFO	100%	0%	100%
ATF	100%	0%	100%
Bunker Fuel	100%	0%	100%
Gold	32%	68%	100%
Silver	29%	71%	100%
Platinum	34%	66%	100%
Palladium	47%	53%	100%
Rhodium	100%	0%	100%

Commodities that can be hedged

4.3 Under current regulation importers/exporters can hedge the price risk of any commodity which they import/export. On the other hand, domestic commodity buyer/seller are permitted to hedge the price risk of only limited commodities. Since the committee is of the view that the differentiation between entities involved in domestic and international trade may be dispensed with (para 4.2), one approach would be to let any resident entity hedge the price risk of any commodity to which it is exposed. While this can be the approach eventually, it may not be prudent to make this jump from limited commodities to all commodities, unless the foreign currency impact of the move can be assessed. At this stage it may be advisable to continue with a positive list of commodities, exposure to which can be hedged by both domestic entities and importers/exporters. Based on the available information of production and consumption of commodities and actual hedging oversees by Indian residents, such interest is based around the commodities indicated in Table 4.2 below. *The Group, therefore*,

recommends a 'Positive List' of commodities which can be hedged in the overseas markets by all residents, i.e., by both domestic users and exporters/importers alike.

Reserve Bank could periodically review the list based on market feedback.

Table 4	4.2: Commodities	eligible for hedging – Pos	itive List
Precious Metals	Base Metals	Energy	Agro
Gold	Aluminium	Crude oil and its derivative fuels like ATF, bunker oil, HSFO etc.	Cotton
Silver	Copper	Natural Gas and its derivative products like	
Platinum	Lead	propane etc.	Sugar
Palladium	Zinc	Coal	Coffee
Rhodium	Nickel		Soya complex
	Tin		Cocoa

Note: Commodities in bold added to the extant list.

Inventory Hedging

- 4.4 In terms of the hedging framework outlined in the previous chapter, companies falling in the bottom-right quadrant will be exposed to price risk on the commodity held as inventory during the processing cycle. In terms of present guidelines inventory hedging is only permitted to domestic oil marketing and refining companies. The Group recommends that this regulation may be liberalized and inventory hedging permitted to entities exposed to price risk, for any commodity on the 'positive list', if they meet the following conditions: -
 - Both the cost of the input and the price of the output are variable, and,
 - The output price is linked to international prices.
- 4.5 The Group deliberated on the issue of the amount of inventory that could be permitted to be hedged under this recommendation. It was decided that amount could be based on the average inventory maintained by the company as declared in its financial statements or as certified by their statutory auditors. In respect of certain commodities like precious metals, RBI may lay down additional conditions, if necessary.

Price Fix hedge

4.6 A price fix hedge is a hedge designed to lock-in either an input price or an output price for a period of time in future. In a price fix hedge, the hedger secures business margins by locking in input or output prices. Price Fix hedges are different from offset hedges (which are currently permitted), in that they are based on anticipated contracts whereas offset hedges are based on existing contracts where the price is not fixed. Under price fix hedging an important decision is how far into the future the input or output prices are to be locked. Ideally, this decision should be left to the discretion of the edging entity com. Price fix hedges will be appropriate for companies in the top-right and bottom-left quadrant in figure 3.1. The Group, therefore, recommends that price fix hedging be permitted in addition to offset hedging to entities that are faced with a variable price on either input or output, but not both.

Over-the-Counter (OTC) vs Exchange

4.7 The Group was of the view that hedging in exchanges is more transparent as compared to hedging in Over-the-Counter (OTC) markets. Current regulations permit hedging in the OTC markets if the risk profile so warrants. In view of the large access to OTC markets (Table 4.3) even in commodities that have active exchange contracts, the Group felt that this avenue may not be amenable to regulatory/supervisory control. The Group is of the view that in respect of OTC transactions, the permitted OTC counterparties may be limited to regulated entities, preferably banks, operating in major financial centers and/or acceptable jurisdictions specified by RBI. In particular, hedging transactions shall not be undertaken with related parties in overseas markets. The Group, therefore, recommends hedging in overseas commodity exchanges due to transparency in pricing. However, if the risk profile so warrants hedging in the OTC market overseas may be allowed but only with regulated entities, preferably banks, as counterparties operating in acceptable jurisdictions specified by RBI.

Ta	Table 4.3 - Hedging on Exchanges and OTC				
	Exchanges	By local buyers/sellers	Total		
Coffee	100%		100%		
Cotton	100%		100%		
Rubber	100%		100%		
Sugar	100%		100%		
Copper	99%	1%	100%		
Aluminium	99%	1%	100%		
Lead	25%	75%	100%		
Tin	100%		100%		
Nickel	100%		100%		
Iron Ore		100%	100%		
Zinc	99%	1%	100%		
Coal		100%	100%		
Crude		100%	100%		
HSFO		100%	100%		
ATF		100%	100%		
Bunker Fuel		100%	100%		
Gold		100%	100%		
Silver		100%	100%		
Platinum		100%	100%		
Palladium		100%	100%		
Rhodium		100%	100%		

Direct vs Indirect Exposure

4.8 An entity can be exposed to the price of a commodity directly or indirectly. An exposure to a commodity on direct basis is when the entity is a direct user of the said commodity and any fluctuation of the same has material impact on the profit margins of the company. As an example, a tyre manufacturing company is directly exposed to the price of raw rubber since rubber is a major raw material for production of tyres. On the other hand, a car manufacturing company is only indirectly exposed to rubber prices as the cost of tyres in a car is only a fraction of the overall car price and the price of tyres does not fluctuate as frequently as that of raw rubber. However, the calculation of indirect exposures can be complex and the impact of indirect exposures generally tends to be low on overall profitability. The Group, therefore, recommends that in view of the complexity involved in assessing the indirect commodity risk of the user, hedging of only direct commodity price risk may be allowed for now.

Hedging of Currency Risk

4.9 Hedging in international markets involves exchange rate exposure, as the price of commodities is denominated in foreign currency. Since exporters/importers are otherwise directly exposed to risk, there is no net additional currency risk from their access to international commodity markets. Domestic buyers/sellers, on the other hand, attain new exposure to currency risk in the process of hedging their commodity risk in international markets and may, therefore, seek to hedge it in the domestic forex market. The Group deliberated on the various aspects of the issue. Empirical evidence suggests that commodity prices are, in general, more volatile than currencies and hence, hedging of commodity price risk offsets a major part of the price risk faced by the user. Further, if this facility is used widely, it could lead to a build-up of sizeable forex derivative positions creating potential for forex market volatility. Besides, forex hedging in the domestic OTC market are generally permitted on a deliverable basis. For the domestic buyer/seller hedging his commodity risk overseas there is no corresponding cash flow in foreign currency of the underlying commodity, hence hedge contracts have to be necessarily cash-settled. On the other hand, some members felt that the impact on domestic forex market may not be significant given current usage. Besides, the size of foreign exchange reserves might comfortably absorb the resulting exchange market pressure. In any case, a calibrated policy could also be adopted wherein initially domestic buyers/sellers of commodities are allowed to hedge commodity price risk overseas on a fully currency-hedged basis. This can be gradually relaxed over time as such entities attain maturity in managing exchange rate risk and also depending on regulatory comfort about the size of such exposure. On balance, the Group recommends that hedging by domestic buyers/sellers of the currency risk resulting from their overseas commodity hedging may be permitted as it will enable effective and complete hedging of international commodity price risk.

Hedging on domestic commodity exchanges

4.10 Hedging of commodity price risk overseas involves taking on Rupee currency risk, as discussed in para 4.10. While exporters/importers or large domestic corporates have the necessary skill to undertake currency hedging, for the large number of less sophisticated players like SMEs, currency risk could be material. In this context, domestic exchanges could play an important role as hedging on local exchanges enables hedging of both commodity and currency risk. While it may not be desirable to mandate

hedging in the domestic commodity derivatives market, as these markets may not provide the required depth and liquidity at his stage, there is a need to encourage hedging commodity price risk on domestic exchanges. The Group, therefore, recommends that residents who hedge their commodity price risk in overseas market should be encouraged to partly and progressively hedge their risks on the domestic exchanges. Awareness needs to be created by all stakeholders including the exchanges in this regard.

Listing Requirement

4.11 At present, apart from exporters/importers, only those domestic companies which are listed on stock exchanges are permitted to hedge commodity risk overseas. Presumably, this requirement arises from a concern that unlisted entities may not have the right attributes in terms of balance sheet size, risk management skills and adequate corporate governance to be allowed direct access to overseas hedging markets. At the same time, it excludes a large majority of small and medium enterprises from hedging their commodity price risk. Apart from leading to potentially unequal market access, this regulation does not stand scrutiny from a risk exposure perspective. The Group is in favour of extending hedging facility to all entities, listed or not. However, to address the concerns behind the current regulation, the group recommends that in respect of domestic sale/purchase of commodities in the positive list, unlisted entities may be permitted to hedge commodity risk overseas with the approval of their AD bank. Subsequently, if and when AD banks are permitted by RBI to deal in commodity derivatives, unlisted entities may hedge with the banks as the counterparty.

Chapter 5

Role of Banks

- 5.1 The role of banks in commodity derivatives is limited. As authorized dealers, all payments related to overseas commodity hedging by domestic entities is routed through banks. Banks do not take part in such hedging in any other capacity. Banks also provide clearing and settlement services for commodity derivative transactions in domestic exchanges. However, banks have been financing commodity businesses through their loan portfolios and providing fund and non-fund-based facilities to commodity traders for their working capital requirements.
- 5.2 The Working Group on Warehouse Receipts and Commodity Futures (Chairman Shri Prashant Saran) set up by RBI (April 2005) had recommended that banks may be permitted to deal in agricultural commodities and their derivatives on exchanges as this would enable banks to offer such products to farmers. However, this recommendation had not been implemented.
- 5.3 The Group discussed the role of banks and felt that a wider access for Indian entities to overseas commodity derivative markets requires a more active role for banks than they take on now. This should involve banks dealing in commodity derivatives. One obvious advantage is that small entities, which may otherwise be inhibited from accessing global markets directly will be encouraged to hedge their risk if permitted to do so with local banks. Another advantage is that banks can act as aggregators for such smaller entities which will reduce external access only to net exposure at the level of a bank, leading to more efficient use of foreign exchange. This activity would result in banks running a book in commodity derivatives, which could be increased in a calibrated fashion based on regulatory comfort.
- 5.4 At present, banks do not have direct exposure to commodities though they are indirectly exposed to commodity risk through their loan book. Considering that the role of banks is pivotal in the Indian financial sector, the Group felt that RBI may consider enabling banks and/or their subsidiaries to offer commodity hedging facility to their constituents. Such facilities can be provided on a back-to-back basis to start with. Later, depending upon regulatory comfort and prudential limits, RBI may consider allowing banks to run modest proprietary positions, subject to prudential limits. The Group, therefore, recommends that domestic banks and/or

their subsidiaries active in capital markets be allowed to offer commodity hedging facility to their constituents for better risk management in the economy, initially on a back-to-back basis, on both OTC and exchanges, including on domestic exchanges. Later, when necessary risk management capability has been acquired, banks may be allowed to run a book in commodity derivatives within the umbrella limit of 20% of NOF applicable for investment in equities, venture capital funds (VCFs) & equity linked mutual funds. Further, for this purpose, RBI may consider the necessary legal enablement in the B.R. Act, 1949.

Chapter 6 Summary of Recommendations

The recommendations made by the Group are listed below.

- 6.1 Recommendation #1: The Group is in favor of a uniform approach in extending facilities to hedge commodity price risk in overseas markets that is agnostic to the place of procurement of the commodity, by doing away with the differences in treatment of importer/exporter on the one hand, and domestic buyers/sellers on the other.
- 6.2 Recommendation #2: The Group recommends a 'Positive List' of commodities (per Table 6.1) which can be hedged in the overseas markets by all residents i.e. by both domestic users and exporters/importers alike. Reserve Bank could periodically review the list based on market feedback. [Ref. para. 4.3]

Table (6.1: Commodities	eligible for hedging – Pos	itive List
Precious Metals	Base Metals	Energy	Agro
Gold	Aluminium	Crude oil and its derivative fuels like ATF, bunker oil, HSFO etc	Cotton
Silver	Copper	Natural Gas and its derivative products like	
Platinum	Lead	propane etc	Sugar
Palladium	Zinc	Coal	Coffee
Rhodium	Nickel		Soya complex
	Tin		Cocoa

Note: Commodities in bold added to the extant list.

- 6.3 Recommendation #3: The Group recommends that inventory hedging be permitted to entities exposed to commodity price risk, for any commodity on the 'positive list' to the extent of the average inventory maintained, if they meet the following conditions: -
 - Both the cost of the input and the price of the output are variable, and,
 - The output price is linked to international prices. [Ref. para. 4.4 and 4.5]
- 6.4 Recommendation #4: The Group recommends that price fix hedging be permitted in addition to offset hedging to entities that are faced with a variable price on either input or output, but not both. [Ref. para. 4.6]

- 6.5 Recommendation #5: The Group recommends hedging in overseas commodity exchanges due to transparency in pricing. However, if the risk profile so warrants, hedging in the OTC market overseas may be allowed but only with regulated entities, preferably banks, as counterparties operating in acceptable jurisdictions specified by RBI. [Ref. para. 4.7]
- 6.6 Recommendation #6: The Group recommends that in view of the complexity involved in assessing the indirect commodity risk of the user, hedging of only direct commodity price risk may be allowed for now. [Ref. para. 4.8]
- 6.7 Recommendation #7: The Group recommends that hedging by domestic buyers/sellers of the currency risk resulting from their overseas commodity hedging may be permitted as it will enable effective and complete hedging of international commodity price risk. [Ref. para. 4.9]
- 6.8 Recommendation #8: The Group recommends that residents who hedge their commodity price risk in overseas market should be encouraged to partly and progressively hedge their risks on the domestic exchanges. Awareness needs to be created by all stakeholders including the exchanges in this regard. [Ref. para. 4.10]
- 6.9 Recommendation #9: The group recommends that in respect of domestic sale/purchase of commodities in the positive list, unlisted entities may be permitted to hedge commodity risk overseas with the approval of their AD bank. Subsequently, if and when AD banks are permitted by RBI to deal in commodity derivatives, unlisted entities may hedge with the banks as the counterparty. [Ref. para. 4.11]
- 6.10 Recommendation #10: The Group recommends that domestic banks and/or their subsidiaries active in capital markets be allowed to offer commodity hedging facility to their constituents, initially on a back-to-back basis, on both OTC and exchanges, including on domestic exchanges. Later, when necessary risk management capability has been acquired, banks may be allowed to run a book in commodity derivatives within the umbrella limit of 20% of NOF applicable for investment in equities, venture capital funds (VCFs) & equity linked mutual funds. For this purpose, RBI may consider the necessary legal enablement in the B.R. Act, 1949. [Ref. para. 5.4]

An Overview of the Domestic Commodity Derivatives Exchanges

At present, the Indian commodity futures market active eco-system comprises of three national exchanges (NCDEX, MCX and NMCE) and three commodity specific regional exchanges (Hapur Commodity Exchange, The Rajkot Commodities Exchange and IPSTA Kochi). While 91 commodities have been notified by the Central Government to be eligible for trading in the commodities futures market, contracts on around 39 commodities are currently being traded at these exchanges, of which 29 are agricultural and 10 are non-agricultural commodities. Futures in commodities shown in the table below are being offered by the three national exchanges.

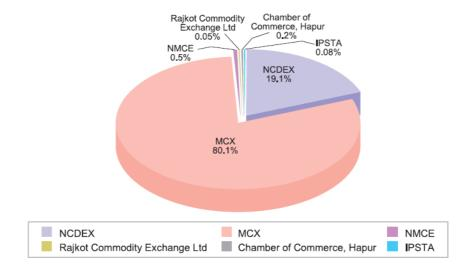
Commodity type	Commodities
Precious Metals	Gold & Silver
Metals	Aluminium, Copper, Lead, Zinc, Nickel & Steel
Energy	Crude & Natural Gas
Agricultural	Cotton, Cotton seed oilcake, Soy bean, Refined soy oil, Crude
	palm oil, Cardamom, Mustard seed, Kapas, Pepper, Mentha oil,
	Turmeric, Guar seed & gum, Jeera, Chilli, Rubber, Coriander,
	Castor seed, Copra, Bajra, Wheat, Barley, Maize, Isabgul, Raw
	jute, Sacking & Coffee Robusta

Source: MCX, NCDEX and NMCE websites

"Turnover/Volume traded/Open Interest

The aggregate turnover at all the exchanges in the domestic commodity derivatives segment increased by 9.1 per cent to ₹ 66,96,380 crore in 2015-16 from ₹ 61,35,672 crore in 2014-15. Further, the aggregate turnover at all the exchanges in the domestic commodity derivatives segment for 2016-17 (till February 2017) was ₹ 59,83,146 crore. The highest share in the all-India turnover of approximately 90.7 per cent was recorded at MCX, followed by 8.9 per cent at NCDEX and 0.4 per cent at NMCE. The chart below shows the respective share of exchanges in the consolidated volume traded across exchanges for FY 2016. In terms of the total volume traded in Commodity futures, MCX held the dominant position with 80.1 per cent share, followed by NCDEX (19.1 per cent) and NMCE (0.5 per cent).

Chart: Share of Exchanges in Total Volume Traded in Commodity Futures (FY 2016)



MCX

In 2015-16, the total turnover at MCX increased by 8.7 per cent to ₹ 56,34,194 crore compared to ₹ 51,83,707 crore in 2014-15. Further, the total turnover at MCX in 2016-17 (till February end) is ₹ 54,25,289 crore. Bullion with the highest share in turnover witnessed a decline of 3.9 per cent in 2015-16 over 2014-15. As compared to 2014- 15, turnover in energy increased by 17.7 per cent in 2015-16. The metals segment recorded an 18.1 per cent increase in turnover in 2015-16 while the agriculture segment witnessed a 10.4 per cent increase in turnover. Open interest at the exchange increased from ₹ 8,715 crore in 2014-15 to ₹ 9,080 crore in 2015-16.

NCDEX

At NCDEX, the total turnover in 2015-16 was $\stackrel{?}{_{\sim}}$ 10,19,588 crore, representing an increase of 12.8 per cent from $\stackrel{?}{_{\sim}}$ 9,04,063 crore in 2014-15. Further, the total turnover at NCDEX in 2016-17 (till February end) is $\stackrel{?}{_{\sim}}$ 5,32,775 crore which represents the sharp decline. Turnover in the agriculture segment witnessed an increase of 14.7 per cent in 2015-16, while that in bullion declined by 36.5 per cent in 2015-16 over the previous year. Open interest at the exchange declined from $\stackrel{?}{_{\sim}}$ 6,087 crore in 2014-15 to $\stackrel{?}{_{\sim}}$ 4,703 crore in 2015-16.

NMCE

At NMCE, the total turnover in 2015-16, contributed entirely by agriculture segment was ₹ 29,368 crore, a decrease of 18.5 per cent from ₹ 36,040 crore in 2014-15. Further, the total

turnover at NMCE in 2016-17 (till February end) is ₹ 25,083 crore. Open interest at the exchange increased from ₹ 46 crore in 2014-15 to ₹ 61 crore in 2015-16.

Hapur Commodity Exchange

At Hapur Commodity Exchange, which is a commodity specific exchange for rape/mustard seed, the total turnover in 2015-16 was ₹ 11,192 crore, an increase of 31.3 per cent from ₹ 8,521 crore in 2014-15. Open interest at the exchange increased from ₹ 13 crore in 2014-15 to ₹ 23 crore in 2015-16.

Rajkot Commodity Exchange Ltd.

At the Rajkot Commodity Exchange Ltd., which is a commodity specific exchange for Castor seed, the total turnover in 2015-16 was ₹ 1,976 crore, a decrease of 37.5 per cent from ₹ 3,163 crore in 2014-15 (Table 2.54). At IPSTA, the commodity specific exchange for pepper, the total turnover in 2015-16 was ₹ 62 crore, a decrease of 65.2 per cent from ₹ 178 crore in 2014-15.

Product Segment-wise Turnover/Volume traded

Of the aggregate all India turnover, 88.6 per cent was contributed by non-agri commodities while the remaining 11.4 per cent was contributed by agri commodities. As against the previous years, there has been a distinct shift in the relative shares of traded commodity groups at MCX. The share of bullion, the dominant product segment, declined from 41.5 per cent in 2014-15 to 36.7 per cent in 2015-16 and further to 35.5 percent in 2016-17 (till February end). Energy contributed a 32.8 per cent share in turnover followed by metal at 29.3 per cent and agriculture at 2.3 per cent. At NCDEX, agriculture had the highest share in turnover at 98 per cent followed by bullion at 2 per cent in 2015-16 and nearly 100 percent in 2016-17 (till February end). At NMCE, the entire turnover was that of the agriculture segment.

Agri Commodities

On the whole, 27 agri commodities were traded at the Indian commodities futures exchanges, of which NCDEX traded 19, MCX (6) and NMCE (11) during 2016-17. A few commodities like kapas, castor seed, mustard seed, cotton and guar seed, etc., were traded at more than one exchange. In addition to the above, the regional exchanges are commodity specific as the Rajkot Commodity Exchange Ltd. trades castor seed; the Hapur

Commodity Exchange, trades mustard seeds, and IPSTA trades pepper. At MCX, the share of agri commodities in the total turnover for 2016-17 was a miniscule 2.3 per cent. Crude palm oil (CPO) was the most traded agri commodity with a percentage share of 0.79 per cent in the total turnover at the exchange. Apart from CPO, mentha oil, cotton, cardamom and kapas were the only agri commodities traded at MCX during 2015-16. At NCDEX, the share of agri commodities in the total turnover for 2015-16 was almost 100 percent. The top 10 agri commodities contributed 89.7 per cent of the turnover of the exchange. Chana was the most traded agri commodity with a percentage share of 15.7 per cent in the total turnover at the exchange. Soya oil with a share of 14.0 per cent and guar seed with a share of 11.3 per cent were the other most traded commodities at NCDEX during the year. At NMCE, rape/mustard seed was the most traded agri commodity with 22.0 per cent share of per cent in the total turnover, followed by isabgul seed at 20.7 per cent.

Non-Agri Commodities

At MCX, in 2016-17 the share of non-agri commodities in the total turnover was 97.7 per cent. Crude oil was the most traded non-agri commodity with a percentage share of 29.8 per cent in the total turnover at the exchange. Gold was the other most traded commodity with a share in turnover of 22.1 per cent followed by silver at 14.7 per cent. Trading in non-agri commodities in NCDEX was negligible.

List of sources:

i SEBI PR No. 237/2015 dated September 28, 2015

ii Annual Report 2015-16 of Securities and Exchange Board of India (SEBI)